

The Seven logistical stages

The Implementation of ABT Assessments



www.abt-assessments.com



Index

1. Students' registration.

Validate the Years of learning Arabic.

Information required

2. The assessment's preparation

The assessment requirements.

Demo assessments.

Login cards and QR codes.

Control assessment's availability

Generate the writing papers.

Speaking permission.

3. The assessment implementation.

The assessment submission

4. Tracking the assessments (Status of the assessments)

New admission registration & Absentees

- 5. Scan and upload the Writing papers.
- 6. Marking Request
- 7. Do's and Don'ts.

ABT support



1. Students' registration

- Fill out the forms based on the assessment you will conduct (<u>Download</u>).
- School Must Complete all the information required.
- The school is responsible for all the data provided.
- The school need to share the forms after completing them with <u>Support@abt-assessments.com</u>
- The school will receive the login details within 24 hours.

Validate the Years of learning Arabic

- This will be for Arabic as an additional language only.
- The school <u>MUST</u> provide the students with accurate years of learning Arabic.
- ABT will assign the students to conduct ABT assessments based on the years of learning Arabic provided.
- The school must calculate the years of learning Arabic, including the current year.
- There is No Zero for learning Arabic, and the range must be 1-12 Years.
- The years of learning Arabic must be calculated from the joining date in the country.

Information required

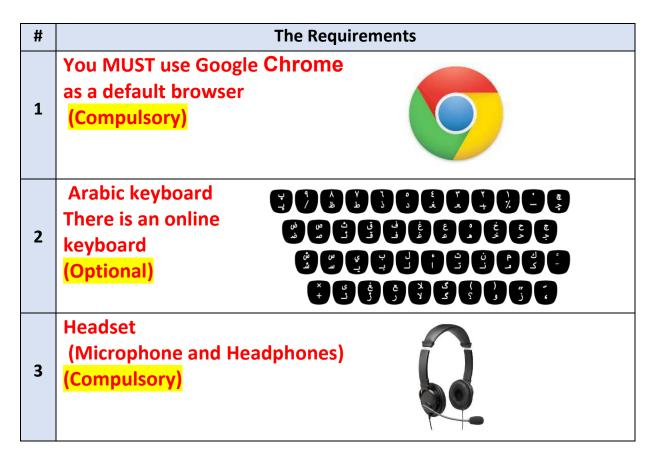
- All the information required is essential to the analysis of the data.
- The information must be provided in the same ABT forms.
 - Student's Full English name. (Forename then Surname)
 - Student's ID at the school.
 - Nationality.
 - Grade (The British schools can provide the data based on the year; we will reduce one year to match the Grade system) <u>Ex:</u> Year 4 = Grade 3.
 - Section <u>Ex:</u> (3A, 6B ... etc.).
 - **Gender** (Boys or Girls).
 - Years of learning Arabic (Non-Arabs Only), and the range must be 1-12.
 - **SEN** / The students of Determination (Yes or No).
 - **G&T** / Gifted and Talented students (Yes or No).

2. The assessment's preparation

To ensure the assessment's implementation goes smoothly, the school must ensure all the assessment requirements.

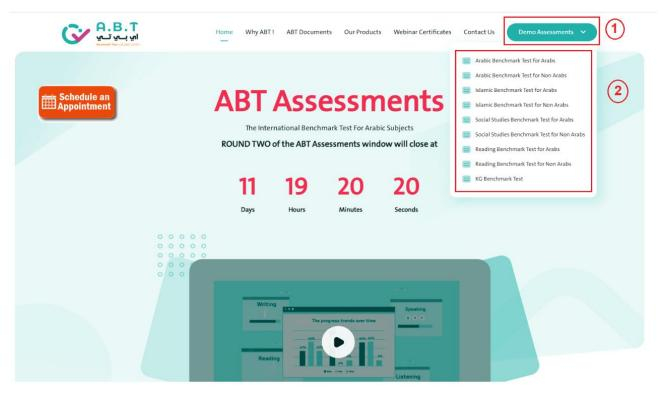
The assessment requirements

- The below requirements are essential.
- All the info (URL, username, password, student info and assessment info) are available in the login cards.
- The assessment works with all devices.
- Last Google Chrome / IOS / Android and Windows Version update is required.



Demo assessments

- Join <u>www.ABT-assessments.com</u>
- Select Demo assessments.

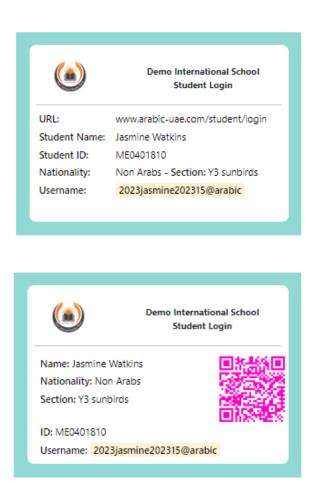


- Select the subject from the list
- Direct Login as below.



Login cards and QR codes

- The school will receive two versions of the login details.
- All the information will be included (URL, Student information and username)
- The school must generate the cards from the control panel to be ready on the assessment day.
- Every student has one card and one QR code to access the assessment, depending on the device they will use.



Control assessment`s availability

The school can control the assessment`s availability from the school control panel; This will be during the window.

A.B.T.								
Cashboard	Sched	uling the assessm Scheduling the assessme	nts					
Students	2		3		6			
Track the assessments ~		ars: 2023-2024	X V All	Section Arabs Non-arabs	Save			
Writing Papers								
🚈 Marking Requests 1	4	Grade	Section	Reading	Listening	Writing	Speaking	
Scheduling Assessments		Grade 1	Arabs	0	0			
👞 Attainment Report						_		
Combined Report		2	Arabs					
The Comparison Report		3	Arabs					
Progress Report ~		4	Arabs		\checkmark			
	-	5	Arabs					
	5	6	Arabs	•				
		7	Arabs	v				
		8	Arabs	S				
		9	Arabs	•				
		10	Arabs	2				
		11	Arabs					
		12	Arabs					

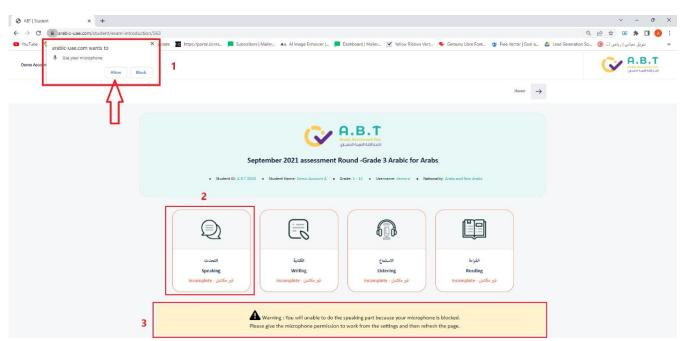
- 1-Select scheduling assessments.
- 2-Select an academic year.
- 3-Select Arabs / Non-Arabs or Both.
- 4-You can close the skills for all or some grades.
- 5-Select Grades / Skills individually.
- 6-**Save**
- The schools must open/close the assessments based on the schedule sent to ABT, and assessments must be closed outside the school times.

Generate the writing papers.


- If the school select to conduct the ABT writing skill as (handwriting) option, the school will need to print out the writing papers.
- The writing papers are available to download from the school panel.
- The school must use the ABT writing papers only, NOT other papers. Example Below.
- Student information, username and QR code are available in ABT writing paper.

Writing Answer - 4,1531 4,64	Name: Keshav Naicker Section: Y7 Jubail Nationality: Non Arabs Username: 2023keshav20238@arabic Grade 6 - Section 8 - 2022-2023 - NonArab	U: MEA402038
www.arabic-uae.com/student/login		

Speaking permission



- For Speaking skill, Students must permit ABT to access the microphone to be able to record their answers.
- > Without allowing a microphone, students cannot access the speaking assessment.
- > If the yellow message still appears, the student's microphone is blocked.



- To sort this out, Select the black lock in the URL to allow the microphone, as in the above pic.
- > Allow the microphone to record; otherwise, select this option from the site setting.

3. The assessment implementation

There are two ways to access the assessments.

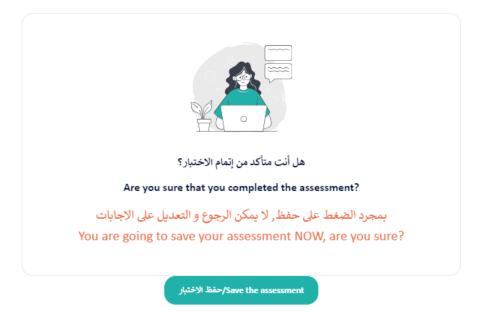
- Scan the QR code to access the assessment directly.
- Use the URL and enter the username in the login card.

Below are all the assessments' duration:

The assessment	Code	Duration	Logo
		There are four sessions.	
Arabic Benchmark Test	ABT	✓ Reading =40 min	
		Listening = 40 min	A.B.T Arobic Benchmark Test دانیار اللغه العربیه المعربای
		Writing = 40 min	
		Speaking = 40 min	
		There are three sessions.	
Islamic Benchmark Test	ISBT	Part 1 = 40 min	
		Part 2 = 40 min	كرامية المعتابة المعتابة
		✓ Part 3 = 40 min	
Social Studies Benchmark Test	SSBT	There is one session.	C→ SS.B.T
		Session = 40 min	Social Studies Benchmark Test اختبار الدراسات الاجتماعية المعياري
KG Benchmark Test	ABT.KG	There is one session.	
		Session = 40 min	اخبرالمفالعرية معياره ليوفغ
Reading Benchmark Test	RBT	There is one session.	R.B. T
		✓ Session = 40 min	Reading Benchmark Test بونيان القراءة المعياري
Reading Fluency Benchmark Test	RFBT	There is one session.	RF.B.T
		Session = 40 min	الأغيار القرابية الجهريث المعياري Reading Fluency Benchmark Test

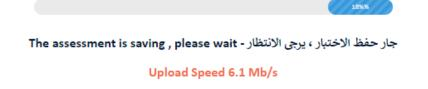
The assessment submission

- After each session, the student must save the assessment.
- Save button by the end of the questions.
- Save, then confirm.



- The student cannot save the assessment without answering all required questions.
- Students MUST wait till saving is completed 100%; otherwise, their answer will not save.
- After saving the assessment, the browser will redirect you to

the main page.



4. Tracking the assessments

Track the Status of the assessments

1. Select (Track the assessments) from the school panel.

Dashboard			d Students Terrs							3 Actio	ns *
tudents	2	itudent k	d Number:	Name:		Username:	Year:		Assessments:		_
he assessments 🔨 📕			nt Id Number	Name		Username	Select Yea	r v	Select Level	~	
ed assessments	c	lass Nar	me:	Submissio	n Date :	Gender :		SEN Status :		Local Status :	-1
rted (npleted/incomplete)		Select	Class v	Select	date rage	Select Gender	~	Select Stat	tus 🗸	Select Status	
t Started Yet	SI	tudent 1	Type :	Round:		Completed Assessment:	Completed SI	eps:	Order By :		
		Select	Status 🗸	Select	One 🗸	Select One	Select On	· ·	Latest	~	
/riting Papers										Search × Reset	
king Requests										AReset	
eduling Assessments			Name		Class Name	Assessment			Status	Submission date	
iment Report			Tarek Halawi		Class Name: 4 - Jumana	September Grade 3 - Secti	an B+ - 2023-20	74 - NonArab	00	2023-09-13 14:44	
bined Report			tarek202387848@a	rabic	SID Num: 4	Boy - NonCitizen - Sen			S		
Comparison Report											
ogress Report 🤟			Robert Karsten robert202325821@	arabic	Class Name: 5 - Jumana SID Num: 4	September Grade 4 - Secti Girl - NonCitizen - Normal	on B - 2023-202	4 - NonArab		2023-09-13 11:17	
									•		
			Viola Duma viola202325909@a	rabic	Class Name: 2 - Hanan SID Num: 3	September Grade 1 - Section Girl - NonCitizen - Normal	m B - 2023-2024	- NonArab		2023-09- <mark>11 1</mark> 4:25	
			Theodore Evans		Class Name: 2 - Hanan	Contractor Constant Const	- D. 2022 202	Mandanh	-	2023-09-11 14:21	
			theodore20235286	8@arabic	SID Num: 3	September Grade 1 - Section Boy - NonCitizen - Normal	п в - 2023-202	- NORAFAD		2023-09-1114:21	

- **A. Marking completed**: Status showing that the marking was completed for all these students.
- **B. Started (Completed/Incomplete):** Status showing the skills status even if they are completed or still incomplete.
- **C. Not started Yet**: Status showing the student list did not start the ABT assessments yet.
 - 2. You can use this filter to generate the tracking sheet.
 - 3. Export Excel.

New admission registration

- The school needs to send the students list for any new students.
- The school must send all the information in the same ABT forms.
- The students' list must be sent one day before the assessment.

The absentees

- All absent students have permission to do the ABT assessments once they are back if this is within the window time.
- Students are NOT allowed to do ABT at home.
- Students are NOT allowed to do ABT assessments outside schoolwork hours (7:30 Am – 4:30 Pm).

5. Scan and upload the Writing papers

A.B.T C					C
Dashboard	Writing Papers Home - Writing Papers			2 + Add New Writing Papers Actions -	
Students	Name:	Section:	Grade :	Submission Date :	
Track the assessments ~	Name	Section	Select Grade	 Select date rage 	
Writing Papers 1					
Marking Requests					
Scheduling Assessments	# Name	Grade Section	Submission Date	Actions	
Attainment Report		No dat	available in table		
Combined Report					
The Comparison Report					
Progress Report					

- 1. Select writing papers from the school control panel.
- 2. Add new writing papers.

A.B.T				
Dashboard	Add New Writing Papers Home - Assessments - Add New Writing Papers			
Students	3	4	5	
Track the assessments	Name :	Section :	Grade:	
Writing Papers	Name	Section	Select Grade 🗸	
Marking Requests	6 Attachment: Choose File No file chosen			
Scheduling Assessments		J	7	
Attainment Report			Submit	
Combined Report				
The Comparison Report				
Progress Report V				

- 3. Enter the class/Grade Name.
- 4. Sections: Mention the sections Names or All.
- 5. Select the Grade from the list 1-12.
- 6. Upload the writing files after scanning (PDF)
- 7. Submit and wait till uploading finishes.

6. Marking Request

- The school must submit the marking request after finishing the ABT assessment.
- Marking will take seven workdays, and then the data will be available in the school control panel.
- The school will receive notifications for the status of the marking.

A.B.T Construction of Variation							2	
Cashboard	Marking R Home - Mark						+ Create Marking Requ	est Actions -
🔐 Students								
Track the assessments	Name:			Year:	Grade :		Round :	
	Nam	ne		Select Year V	Select Gra	ide	✓ Select Round	~
Writing Papers	Section	n Type :		Status :	Submission D	late :		
E Marking Requests 1	Sele	ect Section	~	Select Status V	Select dat	e rage		
Scheduling Assessments							₽ Search	× Reset
Attainment Report								
Combined Report			Year	Grades	Round	Status	Submission Date	Actions
The Comparison Report		201	2022-2023	Grade 1 Arabic for arabs Grade 1 Arabic for Non-arabs		Completed	2023-07-05 13:17:43	
I Progress Report V				Grade 2 Arabic for arabs Grade 2 Arabic for Non-arabs Grade 3 Arabic for arabs Grade 3 Arabic for Non-arabs				

- 1. Select (Marking Request) from the school panel.
- 2. Create a Marking Request.

C A.B.T	¢	C * 🙎
Dashboard	Add New Marking Request Home - Marking Request - Add New Marking Request	
Students Track the assessments	Year	
Writing Papers	Select Year	
	4 Round	
SE Marking Requests	- atieur muinu *	
Scheduling Assessments	5 Grades	
Attainment Report	Select Grade	
Combined Report		
The Comparison Report	Contact Email	
🔰 Progress Report 🛛 🗸	7	
	Notes	
	8	
	9 We pindige that all the standardized assessments of A B T for the aforementioned classes have been concluded, and can confirm that all students have completed their assessments and the permission to grade and correct the assessments starting today.	
	10 Create	

- 3. Select the Academic Year.
- 4. **Select** the Round.
- 5. Select the Grade/Grades.
- 6. Section (Arabs or Non-Arabs)
- 7. Add the contact email to receive the notifications.
- 8. Add mention and info to send to the ABT Marking team.
- 9. Sign the box to accept the terms.
- 10. Create.

7. Do's and Don'ts

Do's	Don'ts
Make sure the information shared with ABT is	Refreshing the assessment page during
accurate and completed.	the assessment.
Ensure all the ABT assessment requirements	Starting the ABT assessment without
before the assessment.	ensuring all the requirements.
Schedule the assessments from the school	Leaving the assessments available from
panel.	the school panel outside school time.
Make sure the students use only Google Chrome	Using another browser like Safari,
as the default browser.	Microsoft Edge etc.
No less than 50 CM must always be kept	Not Keeping a distance between the
between the students.	students.
Ask the students to save the assessment after	Saving the assessment early before
they have completed all their answers.	finishing all the answers.
Ensure a strong internet signal and good	Conducting the assessments in an area
coverage.	with poor internet.
Ask the students to save the assessment after	Closing the assessment page before the
they finish and wait until the save is completed.	save is completed.

ABT Support

ی ا	00971503842666	ABT will create an official WhatsApp group for each
	Support@abt-assessments.com	school and add the ABT support team.